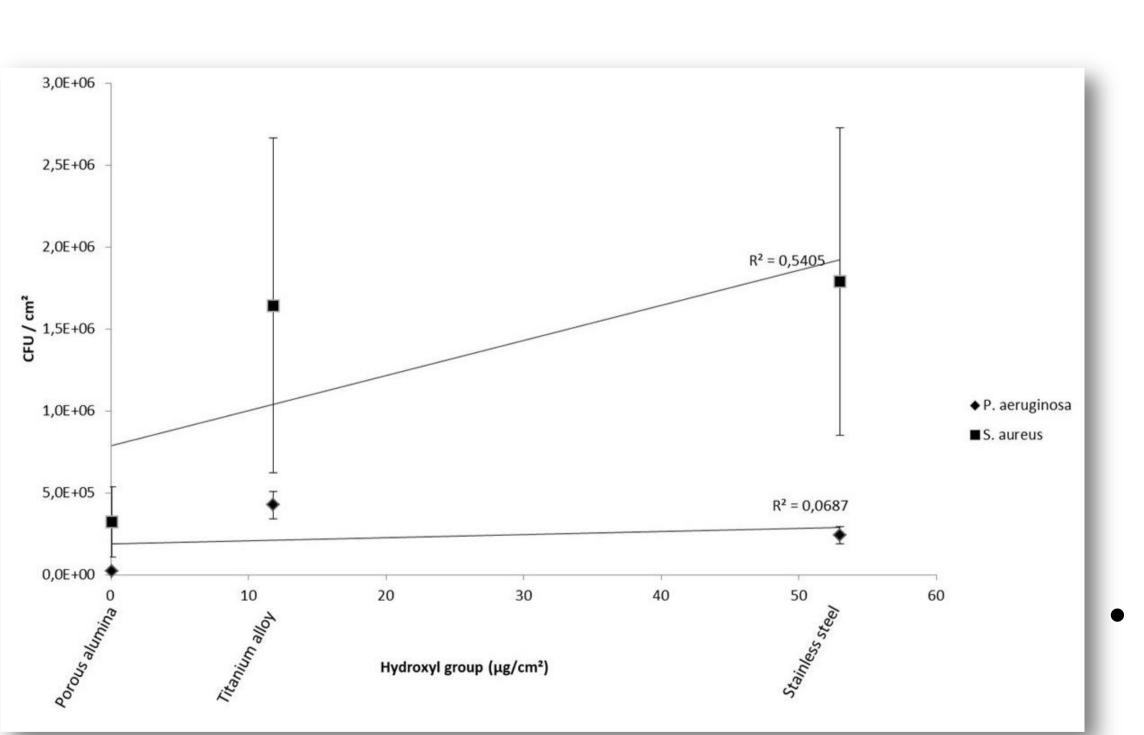
Low hydroxyl group surface density as an explanation of lower bacterial adhesion on porous alumina PEIRENE Université de Limoges E Poli¹, TS Ouk², G Barrière¹, G Lévèque¹, V Sol², <u>E Denes¹</u>

¹R&D Department, I.Ceram, Limoges, France, ²Laboratoire PEIRENE, EA 7500, Limoges University, Limoges, France

INTRODUCTION: Bacterial adhesion depends on surface materials¹. Recently it was suggested that ceramic-onceramic bearings could be less prone to infection than other bearings². We examined the possibility that porous alumina ceramic could be less susceptible to bacterial adhesion. As hydroxyl groups (OH) on material surface are a major factor governing the surface properties (for example: adsorption, first non-specific step of bacterial adhesion), we hypothesized that alumina had lower OH group density than other material. Thus, we asked i) if bacterial adhesion was lower on alumina than on titanium alloy, stainless steel and polyethylene and ii) if OH group density was also lower on alumina.



- **METHODS**: we performed measured.
- ii)



Plotting of amount of adherent bacteria (S. aureus and P. aeruginosa) according to hydroxyl group density

REFERENCES:

¹Berne C, Ellison CK, Ducret A, et al (2018) Nat Rev Microbiol **16**:616–27. ²Lenguerrand E, Whitehouse MR, Beswick AD et al. (2018) *Lancet Infect Dis* **18**:1004–14 Arciola CR et al. Nat Rev Microbiol. 2018 Jul;16(7):397–409.


in vitro bacterial cultures on porous alumina, titanium, stainless steel and polyethylene using Staphylococcus aureus and Pseudomonas aeruginosa, known to adhere to surfaces. Bacterial cultures were done 3 times in duplicate for each material and each strain. Colony Forming Units (CFU) per cm² were

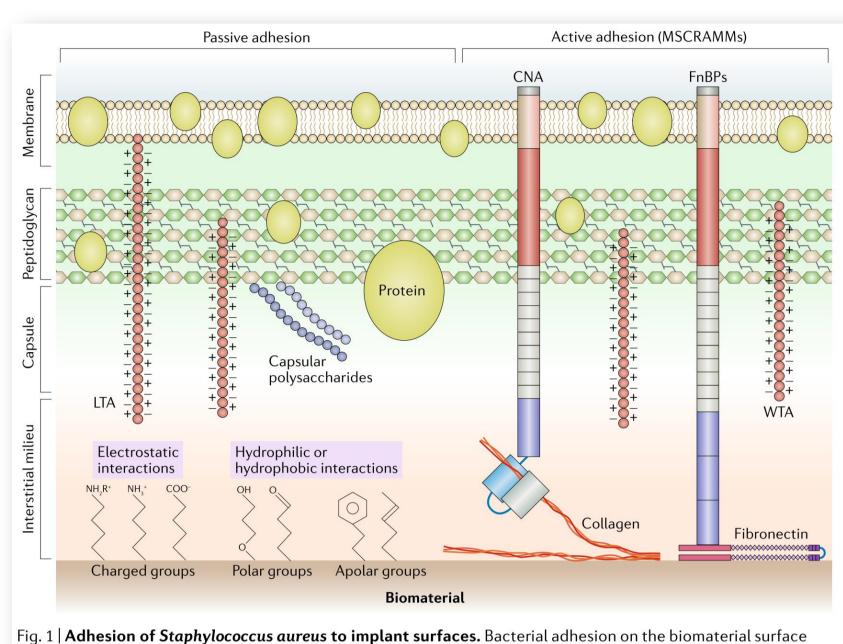
Neutral red reagent helped obtaining OH density estimates using spacer arms. UV visible spectrophotometry method with Neutral red test, reproduced twice for each surface, provided $\mu g/cm^2$ measurements of OH density. 8,E+06

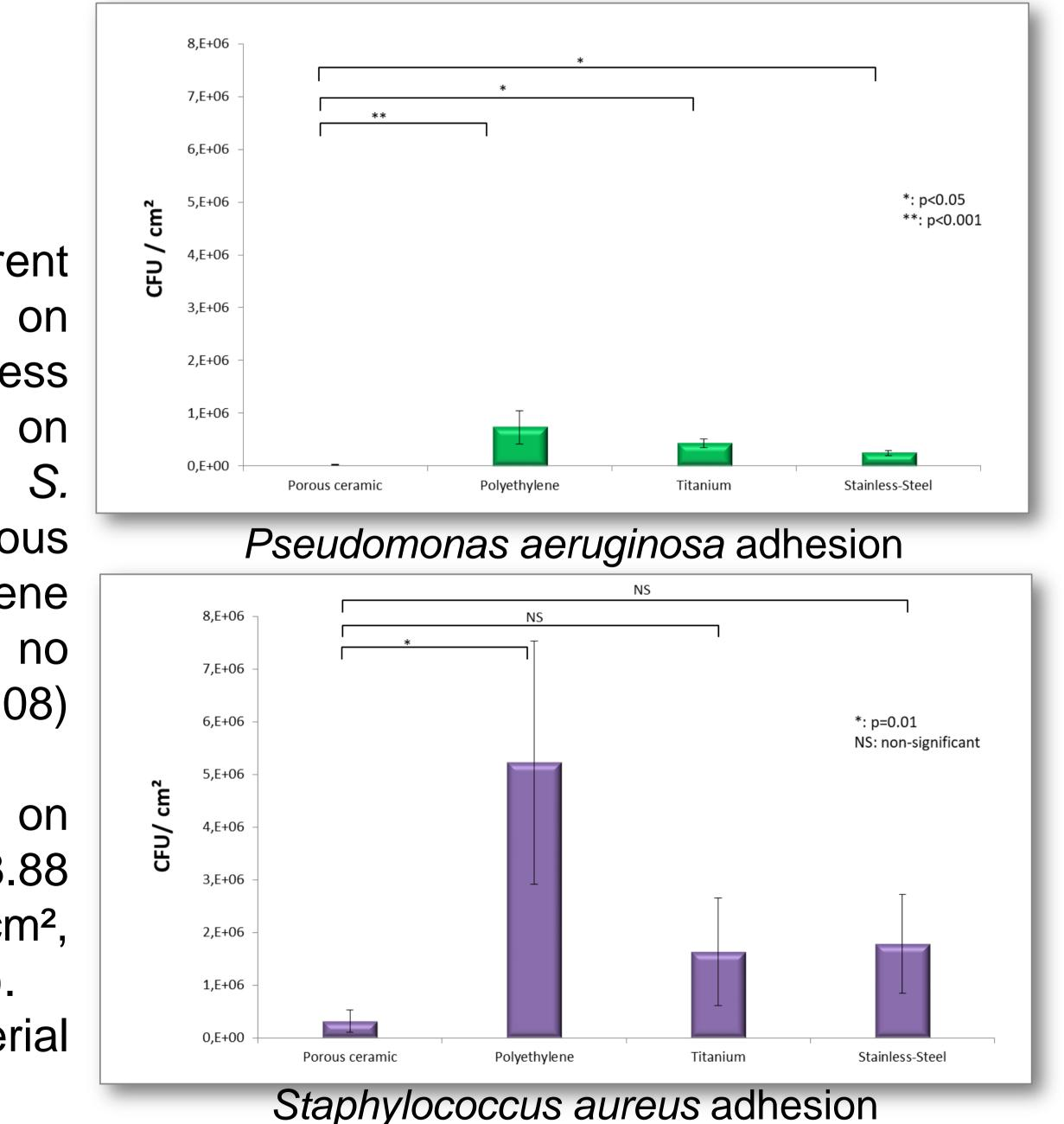
RESULTS:

• There was significantly less *P. aeruginosa* adherent on porous alumina (2.25x104 CFU/cm²) than on titanium (4.27x105 CFU/cm², p=0.01), on stainless steel (2.44x105 CFU/cm², p=0.02) and polyethylene (7.29x105 CFU/cm², p<0.001). S. aureus was significantly less adherent on porous alumina (3.22x105 CFU/cm²) than on polyethylene $(5.23 \times 106 \text{ CFU/cm}^2, \text{ p}=0.01), \text{ but there was no}$ difference with titanium (1.64x106 CFU/cm², p=0.08) and stainless steel (1.79x106 CFU/cm², p=0.1). There was significantly lower Neutral red grafted on porous alumina (0.09 μ g/cm²) than on titanium (8.88) μ g/cm², p<0.0001), on stainless steel (39.8 μ g/cm², p=0.002) and on polyethylene (4.5 μ g/cm², p<0.01). However, no correlation was found between bacterial adherence and OH group density.

DISCUSSION & CONCLUSIONS: Bacterial adherence on porous alumina was lower than on other bearings. Although there were less surface OH groups on porous alumina, we failed establishing a statistical correlation between bacterial adherence and OH group density.







Contact : Dr Eric DENES: recherche@iceram.fr



